Windemere Township

# Clerk & Treasurer's Report

BOARD OF AUDIT REVIEWED YEAR-END RESULTS

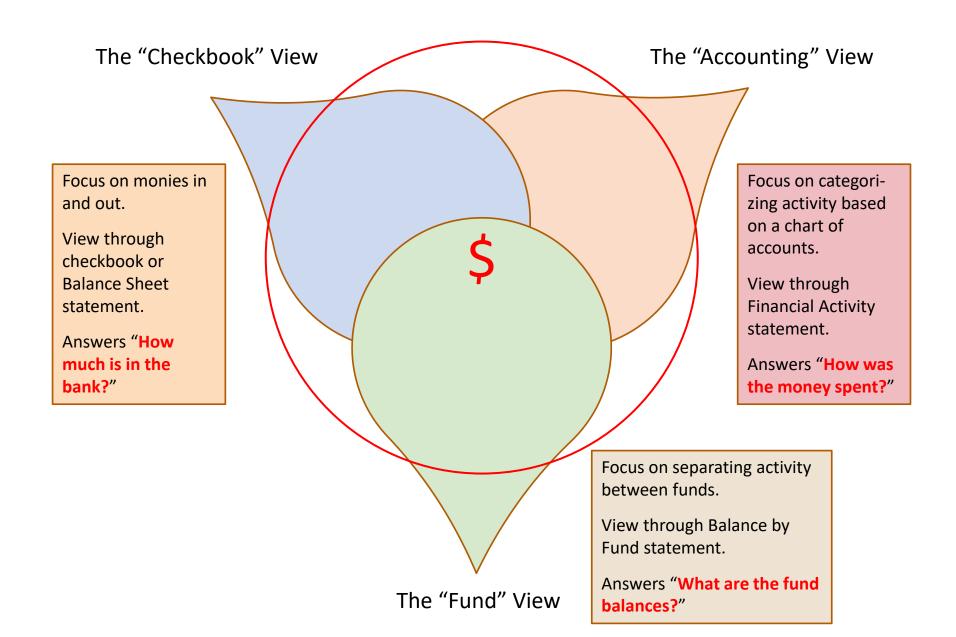
AS OF DECEMBER 31, 2020

# 2020 Highlights

Total revenue slightly above estimate due to COVID relief, despite less interest income Total expenses slightly below estimate due to delayed projects

Recovered portion of back property taxes through the sale of "Dobo's" property Allocated all 2020 levy revenue to Roads & Bridges Fund Spent down reserves by over \$389,400

### Three Lenses Into the Financial Numbers



### Revenue & Expense Comparison: FY 2020 vs 2019

	2020	2019
Total Revenue \$542,304	\$544,745.58	\$515,380.78
Expenses		
41100 - Supervisory	12,061.53	10,936.21
41400 - Clerk and Operations	81,100.47	68,034.47
41500 · Treasurer and Financial Management	30,144.40	29,256.44
41600 - Legal Services	8,318.60	9,223.36
41900 - Planning & Zoning / Other	23,145.90	19,900.17
42000 - Public Safety and Fire	87,903.61	85,923.85
43000 - Highways, Streets, Roadways, Sanitation	691,474.58	668,847.72
47000 - Debt Service Budgeted	0.00	<u>51,086.38</u>
Total Expenses \$1,064,210	934,149.09	943,208.60
Difference	-389,403.51	-427,827.82

# 2020 Revenue by Source

General Property Taxes: \$446,751 Includes "Dobo's" property taxes

Refund of Gas Tax: 41,386

State Local Government Aid: 21,832 Includes COVID relief

Interest Earnings: 19,404 Historically low interest rate market

Zoning Fees: 7,799 No variance applications

Tax Forfeiture Sales: 5,267

Payment in Lieu of Taxes: 1,814

Miscellaneous Revenues: 485 Patronage refunds

Recording Fees: 8

Total Revenue: \$544,746

# 2020 Expense Summary

Expenses totaled over \$934,000

Paid 78 different vendors

Paid 13 employees

# Top 2020 Vendors

VENDOR	TOTAL
Kiminski Paving	362,706.10
Moose Lake Area Fire Protection Dist	85,500.00
QuickBooks Payroll Service	83,822.47
Rydberg & Sons	74,979.68
IUOE Local 49*	53,347.20
Casper Construction, Inc	50,663.36
Pine County Auditor-Treasurer	28,681.10
United States Treasury*	27,801.78
Pine County Treasurer	21,692.00
First National Bank Omaha	20,022.40
PERA*	18,982.65
Federated CO-OPS	16,474.67

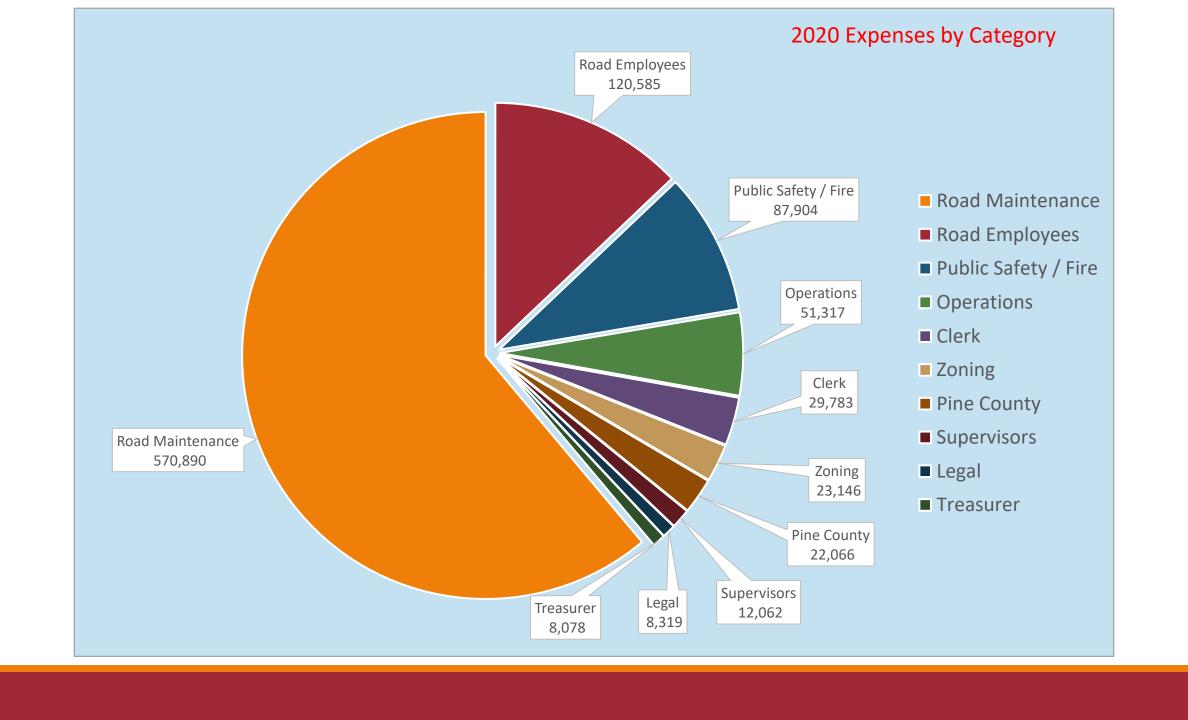
VENDOR	TOTAL
Straightline Surveying	16,175.00
Erickson Engineering	12,999.36
MN Assoc of Townships Ins Trust	11,315.00
Ledin, Hofstad, Troth & Fleming	8,318.60
Contech Engineered Solutions	7,904.30
PowerPlan	7,056.89
North Country Electric Enterprises	6,950.00
Moose Lake Auto Parts	4,821.20
Road Machinery & Supply Cmy	4,448.35
Minnesota Revenue*	3,772.88
Hinckley Trailer Sales	3,324.00
Compass Minerals America, Inc	3,259.58

VENDOR	TOTA
Buetow Trucking & Excavating	2,976.00
Lakehead Trucking, Inc	2,898.00
Northstar Media, Inc	2,836.8
Newman Signs Inc	2,254.23
Sylvia Ketchum	2,190.1
Lake Country Power	1,810.00
Verizon Wireless	1,767.3
ML Windemere Sanitary Sewar District	1,700.00
Minnesota Power	1,402.48
Dick's Valley Service, Inc	1,400.00
Locators & Suppliers, Inc	1,266.83
Praxair	1,167.4

# 2020 Payroll: Wages + Employer Paid Benefits

EMPLOYEE	TOTAL	EMPLOYEE	TOTAL
Michael Buetow	53,418.11	Phillip White	5,293.05
Kole Milczark	35,756.49	John Wesely	3,466.33
Scott Danelski	28,430.07	Garrett Dahlen	1,984.61
David Ketchum	27,372.18	Maxton Kenney	1,380.62
Dennis Genereau	12,825.44	Mark Dunaski	1,143.79
Ronald Mossberg	8,077.01	Peter Steen	688.96
Heidi Kroening	6,572.03		

Includes: Salaries, wages, meetings, phone allowance, Employer paid taxes (FICA, Medicare), Employer paid benefits (PERA, Union pension, Union health insurance, Union training center)



### Account Balance Totals as of December 31, 2020

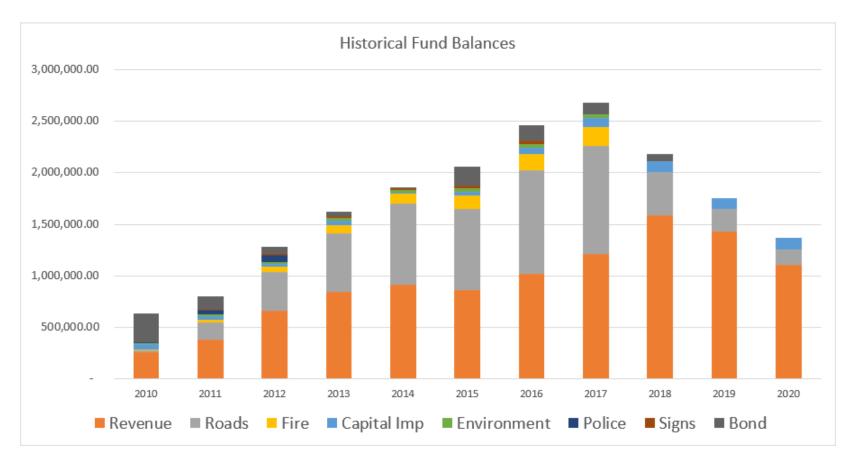
Checking/Savings	Balance
First National Bank Checking	1,118,128.49
First National Bank EFT	50.00
U.S. Bank Commercial	249,717.05
U.S. Bank Money Center	67.30
Total Checking/Savings	1,367,962.84

# Account Balances by Fund as of December 31, 2020

Checking/Savings	Revenue	Roads & Bridges	<b>Capital</b> <b>Improvement</b>	TOTAL
1st Natl Bank Checking 1st Natl Bank EFT Tradition Capital Bank US Bank Commercial	860,186.25 50.00 249,717.05 67.30	149,399.48	108,542.76	1,118.128.49 50.00 249,717.05 67.30
Totals	1,110,020.60	149,399.48	108,542.76	1,367,962.84

#### **Windemere Township Historical Fund Balances**

Year Ending	Revenue	Roads	Fire	Capital Imp	Environment	Police	Signs	Bond	Total
2010	261,087.17	11,564.37	13,577.14	49,656.12	7,466.60	13,074.06		275,908.88	632,334.34
2011	378,572.42	168,561.59	28,844.80	36,286.98	13,320.37	43,424.19	5,600.00	127,962.13	802,572.48
2012	658,775.03	378,244.97	50,316.48	24,893.31	19,317.16	75,702.22	11,557.25	60,451.69	1,279,258.11
2013	846,200.58	568,415.14	73,979.40	49,984.67	20,812.57		18,010.65	46,286.80	1,623,689.81
2014	917,402.77	779,405.16	102,111.71	6,916.54	22,517.93		21,609.30	11,321.66	1,861,285.07
2015	861,390.36	787,272.86	134,587.80	33,877.64	29,218.89		25,180.46	187,269.27	2,058,797.28
2016	1,018,338.76	1,004,034.75	163,249.83	60,106.62	35,925.39		31,052.98	151,915.21	2,464,623.54
2017	1,210,341.47	1,047,119.46	189,701.80	85,989.70	36,739.65			112,916.50	2,682,808.58
2018	1,586,951.48	416,933.21		104,638.06				74,540.79	2,183,063.54
2019	1,432,049.11	215,848.79		107,444.82					1,755,342.72
2020	1,110,020.60	149,399.48		108,542.76					1,367,962.84



# 2020 Financial Report Questions?

#### Windemere Township

#### Balance Sheet as of 12/31/2020

ASSETS Current Assets	860,186.25			
	860,186.25			
Ob 11101	860,186.25			
Checking/Savings	860,186.25			100.00000000000000000000000000000000000
First National Bank Checking		149,399.48	108,542.76	1,118,128.49
First National Bank EFT	50.00	0.00	0.00	50.00
Tradition Capital Bank	249,717.05	0.00	0.00	249,717.05
U.S. Bank Commercial	67.30	0.00	0.00	67.30
Total Checking/Savings	1,110,020.60	149,399.48	108,542.76	1,367,962.84
Total Current Assets	1,110,020.60	149,399.48	108,542.76	1,367,962.84
TOTAL ASSETS	1,110,020.60	149,399.48	108,542.76	1,367,962.84
LIABILITIES & EQUITY				
Liabilities				
Current Liabilities				
Other Current Liabilities				
21700 · Accrued Deductions Payable				
21704 · PERA	0.00	641.88	0.00	641.88
21705 · Other Retirement	0.00	354.00	0.00	354.00
21706 · Hospitalization/Medical Insuran	0.00	600.00	0.00	600.00
21708 · Apprenticeship Fund	0.00	73.75	0.00	73.75
Total 21700 · Accrued Deductions Payable	0.00	1,669.63	0.00	1,669.63
24000 · Payroll Liabilities	697.28	374.75	0.00	1,072.03
Total Other Current Liabilities	697.28	2,044.38	0.00	2,741.66
Total Current Liabilities	697.28	2,044.38	0.00	2,741.66
Total Liabilities	697.28	2,044.38	0.00	2,741.66
Equity				
26600 · Unrestricted Net Assets	399,064.40	-952,471.80	72,615.10	-480,792.30
29300 · Opening Balance Equity	1,131,923.13	1,120,947.74	34,829.72	2,287,700.59
Net Income	-322,261.51	-68,239.94	1,097.94	-389,403.51
Total Equity	1,208,726.02	100,236.00	108,542.76	1,417,504.78
TOTAL LIABILITIES & EQUITY	1,209,423.30	102,280.38	108,542.76	1,420,246.44
UNBALANCED CLASSES	-99,402.70	47,119.10	0.00	-52,283.60
BOARD OF AUDIT - AUDITORS' ATTESTATION				
$\bigcap M f$		1	1	
C bd Marion	2-18-21	Cindul V	eltjir	2-18-2021
CHAIRMAN	DATE	CLERK		DATE
Mich Kwenen	2-18-21	1/1/1	1.	2-18-2021 DATE 2/18/2021
SUPERVISOR 1	DATE	TREASURER	7 4	DATE
de la la	2-18-21			

SUPERVISOR

### Windemere Township Income Statement for the Fiscal Year Ending 12/31/2020

Total Revenue	<b>2020</b> \$544,745.58
Total Nevenue	φοτη, ποισσ
Expenses	
41100 · Supervisory	12,061.53
41400 · Clerk and Operations	81,100.47
41500 · Treasurer and Financial Management	30,144.40
41600 · Legal Services	8,318.60
41900 · Planning & Zoning / Other	23,145.90
42000 · Public Safety and Fire	87,903.61
43000 · Highways, Streets, Roadways, Sanitation	691,474.58
47000 · Debt Service	0
Total Expenses	934,149.09
Difference	-389,403.51
BOARD OF AUDIT - AUDITORS' ATTESTATION	
CHAIRMAN	2-18-21
Heren Iwany	2-18-21
SUPERVISOR	DATE 2 - 21
SUPERVISOR	DATE
Linda Wolten	2/18/2021 2/18/2021
GLERK (1)	DATE
TREASURER TOO TO THE TREASURER TO THE TR	2/18/2021